

Power Inductor | DIP | Special Power Chokes



G series

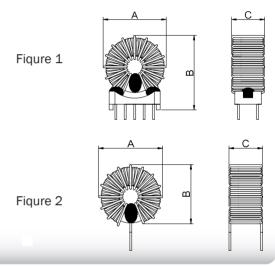
FEATURES

- Almost no stray capacitance caused by winding
- 2. Very high reliability due to automatic winding
- 3. Lower temperature rise due to good thermal dissipation
- 4. Good EMI performance without additional copper foil screening



APPLICATIONS

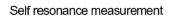
PFC chokes, Output chokes and DM chokes for power supply units

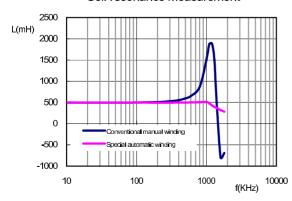


BW Part Number	Inductance	Rated	DC resistance	Finished dimensions (mm)				Wire size
	(µH)	current (A)	(mΩ) max	A (max)	B (max)	C(max)	Fig.	(mm)
GSL2A-080XXVN	250	2	200	25	24	10	2	0.7
GSL2A-092XXVN	540	5	170	30.5	29	20.5	2	8.0
GSL2A-106XXVN	400	6	100	36.5	34	23.5	2	1
GSL2A-106XXVB	650	5	150	36.5	40	23.5	1	0.9
GSL2A-130XXVN	380	8	50	40	42	24	2	1.4

Other specifications not shown in the above list are under request.

The special automatic winding on the ring core shows no obvious resonance behavior:





The special automatic winding on the ring core shows better EMI suppression performance

Insertion loss measurement

